

#### **United Overseas Insurance Limited**

Financial Highlights
For Full Year 2020 Results

#### Private & Confidential

Disclaimer: This material that follows is a presentation of general background information about the Company's activities current at the date of the presentation. It is information given in summary form and does not purport to be complete. It is not to be relied upon as advice to investors or potential investors and does not take into account the investment objectives, financial situation or needs of any particular investor. This material should be considered with professional advice when deciding if an investment is appropriate. The Company accepts no liability whatsoever with respect to the use of this document or its content.



#### **Profit For The Financial Year**

(\$'000)	<u>2020</u>	<u>2019</u>	<u>Change</u>
Gross premium	96,857	105,943	- 8.6%
Underwriting profit	21,052	24,443	- 13.9%
Other income	8,455	21,814	- 61.2%
Profit before tax	29,507	46,257	- 36.2%



#### Selected Balance Sheet Items As At Year End

(\$'000)	2020	2019	<u>Change</u>
Total assets	637,882	635,664	+ 0.3%
Net technical balances	67,840	71,089	- 4.6%
Shareholders' equity	424,399	418,272	+ 1.5%



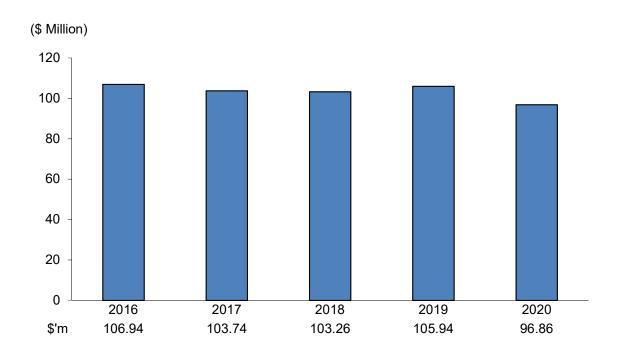
#### **Financial Ratios**

(Cents)	2020	<u>2019</u>
Dividend declared per share - Interim - Final - Special Total	8.50 8.50 4.00 21.00	8.50 8.50 7.00 24.00
NAV per share (1)	\$6.94	\$6.84

<sup>(1)</sup> NAV - net asset value

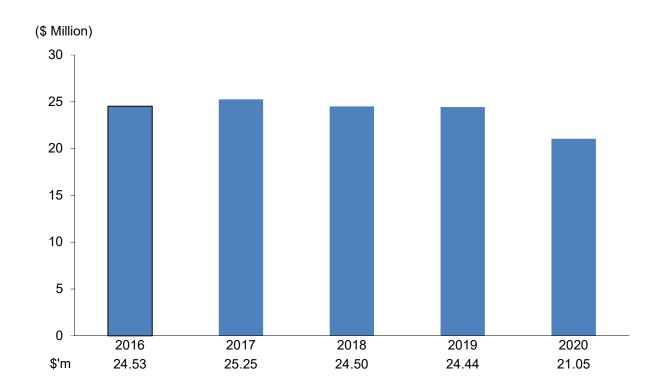


# Five-year Development (i) Gross Premium



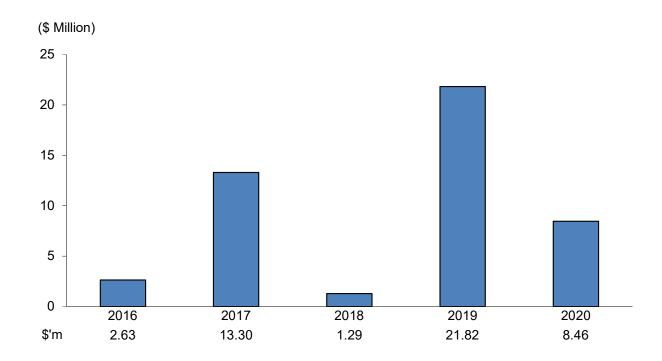


# Five-year Development (ii) Underwriting Profit



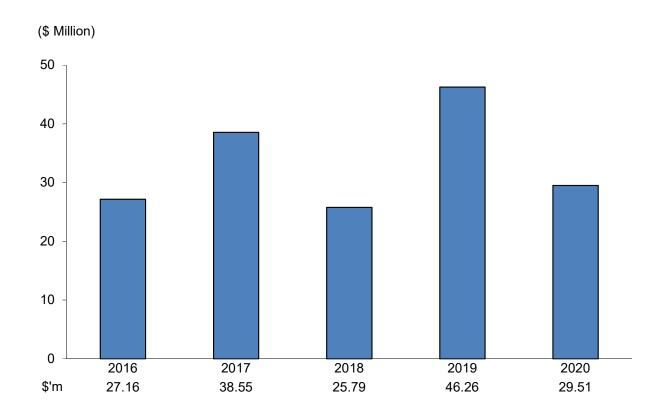


# Five-year Development (iii) Other Income



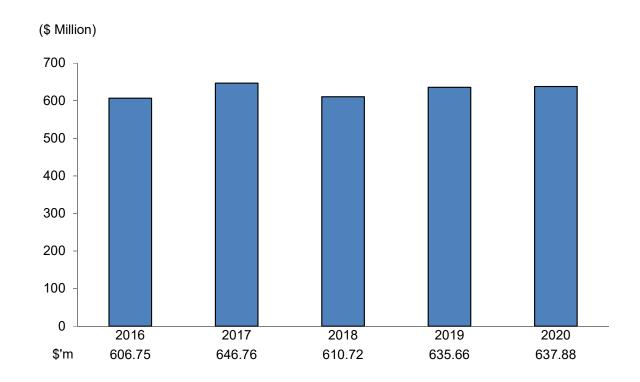


## Five-year Development (iv) Profit Before Tax



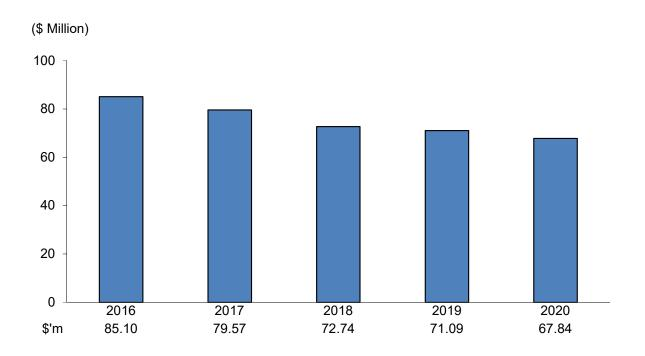


# Five-year Development (v) Total Assets



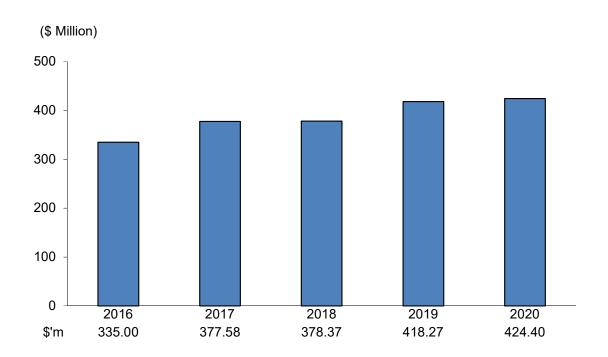


### Five-year Development (vi) Net Technical Balances



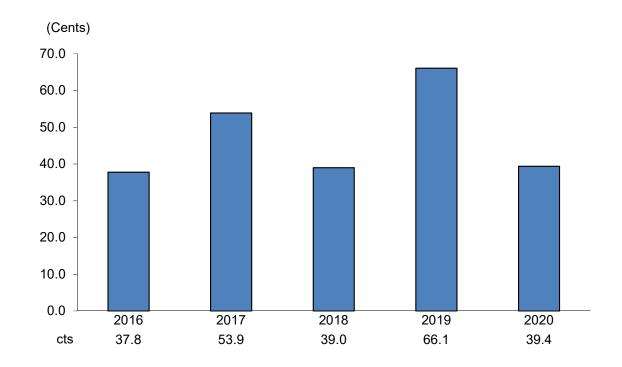


## Five-year Development (vii) Shareholders' Equity



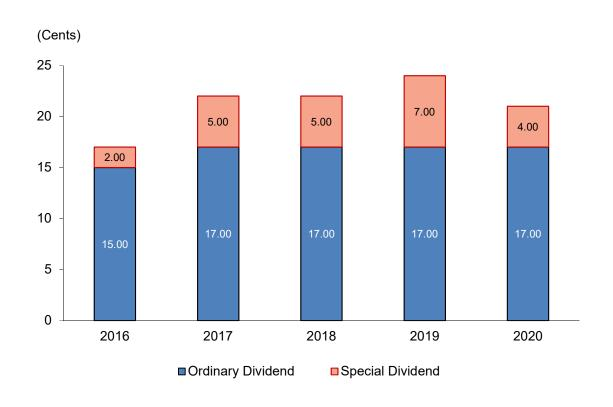


## Five-year Development (viii) Earnings Per Share (basic & diluted)





## Five-year Development (ix) Dividend Declared Per Share





### Five-year Development (x) Net Asset Value Per Share

